

Cluster 1: South Dade/Homestead

Discrimination

The following percentages of Cluster 1 respondents experienced discrimination one or more times because of their race, ethnicity, or color in the following situations:

Getting housing

30.3%



At school

37.4%



At work

43.9%



Housing

16.5%

Of respondents are not worried about affording their housing costs



31.0%

Are moderately worried about housing costs



21.2%
Are very worried

School quality

Of respondents never or rarely think they have access to good schools.

4.4 %

13.0 %

18.7 %

Never Rarely Always N/A

Sometimes Mostly



Violence

41.7%

Of respondents think violence is a large problem.



23.2%

Of respondents think violence is not a problem or is a small problem.





Illegal Drug Abuse

67.0%

Of respondents think illegal drug abuse is somewhat of a problem or a large problem.





49.9%

Of respondents rated the quality of the healthcare system in their neighborhood as good, very good, or excellent.



Healthcare Affordability

Residents who can always or mostly afford healthcare.

Residents who can never or rarely afford healthcare.



23.5%

37.2%

Handicap Access

31.2%

VS.

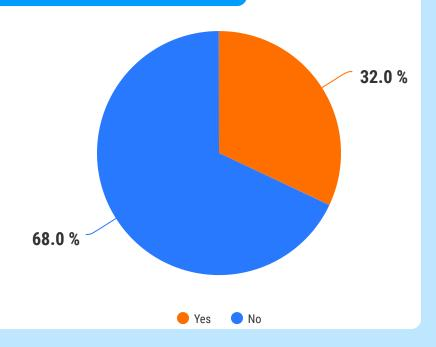


31.2% of respondents stated that residents with disabilities sometimes had access to services, while 23.4% thought residents with disabilities had access most of the time.





Are you now taking medication or receiving treatment from a medical professional for any mental or emotional conditions?



Breastfeeding

92.4%

Of respondents agree or strongly agree that breast milk is the best food for babies.





Cluster 2: Kendall

Personal Outloook

91.9%

Of respondents agree or strongly agree that they have a positive view of the future.

92.9%

Of respondents agree or strongly agree that they feel that what they do in their life is worthwhile.



Housing

30.1%

Of respondents are not worried about affording their housing costs



21.1%Are moderately worried about housing costs



Neighborhood quality

74.8%



Of respondents rate their neighborhood as a good, very good or excellent place to raise children.



Jobs

34.0%

Of respondents are able to find good jobs always or most of the time.



16.8%

Of respondents never or rarely are able to find good jobs.



Food Access


59.9%

Of respondents have access to healthy and affordable food most or all of the time.











70.2%

Of respondents rated the quality of the healthcare system in their neighborhood as good, very good, or excellent.





Healthcare Affordability

Residents who can always or mostly afford healthcare.

Residents who can never or rarely afford healthcare.



21 30/

Handicap Access

33.2%

VS.

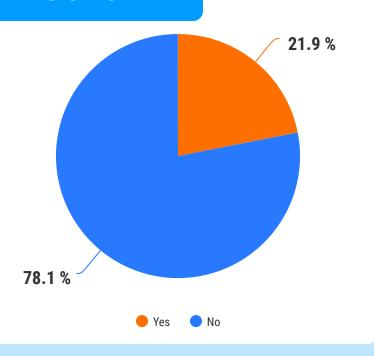


33.2% of respondents stated that residents with disabilities sometimes had access to services, while 29.8% thought residents with disabilities had access most of the time.






Are you now taking medication or receiving treatment from a medical professional for any mental or emotional conditions?



Breastfeeding

91.8%

Of respondents agree or strongly agree that breastfeeding benefits the health of mothers and babies.





Cluster 3: Westchester/West Dade

Family-Friendly Environment

57.0%

Of respondents think they always or most of the time live in a familyfriendly environment.



Housing

25.7%

Of respondents are not worried about affording their housing costs.



20.0%

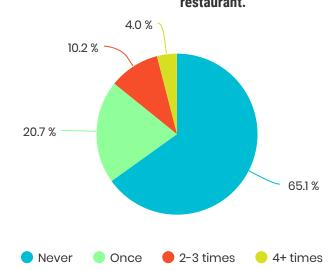
Are moderately worried about housing costs



Discrimination

85.8%

Of respondents have experienced discrimination zero or one times in the past 5 years while getting service in a store or restaurant.






Schools

24.7%

Of respondents say they always have access to a good school.





13.9%

Of respondents say they rarely or never have access to a good school.





Older Adult Friendly

61.7%


Of respondents rate their neighborhood as a good, very good, or excellent place to grow old.





59.8%

Of respondents rated the quality of the healthcare system in their neighborhood as good, very good, or excellent.



Healthcare Affordability

Residents who can always or mostly afford healthcare.

Residents who can never or rarely afford healthcare.



211%

Handicap Access



VS.

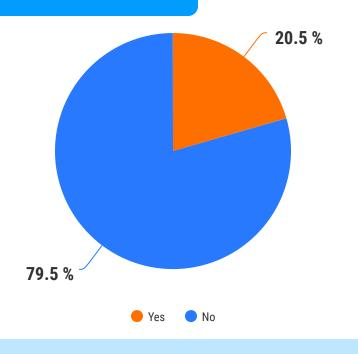


38.3% of respondents thought residents with disabilities had access to services **sometimes**, versus 29.4% who thought residents with disabilities had access **most of the time**.





Are you now taking medication or receiving treatment from a medical professional for any mental or emotional conditions?



Breastfeeding

92.4%

Of respondents agree or strongly agree that breast milk is healthier for babies than formula feeding.





Cluster 4: Coral Gables/Kendall

Personal Outloook

76.7%



Of respondents disagree or strongly disagree that when things go wrong in their life, it takes a long time for them to get back to normal. 79.9%

Of respondents agree or strongly agree that their religious or spiritual beliefs influence the way they live.



Housing

35.9%

Of respondents are not worried about affording their housing costs



17.8%

Are moderately worried about housing costs



24.3%
Are very worried

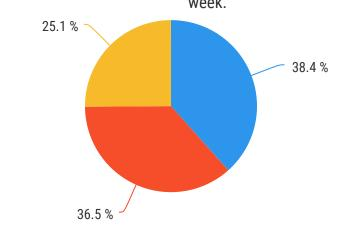
Personal Energy

74.9%

None

Of respondents felt they were tired or had little energy less than 2 days in a week.

3+ days a week



Less than 2 days in a week



Neighborhood Quality

67.0%

Of respondents rate their neighborhood as a good, very good or excellent place to grow old.



71.4%

Of respondents rate their neighborhood as good, very good or excellent as a safe community.



63.6%

Of respondents have access to healthy and affordable food most of the time or always.



Noise

65.5%

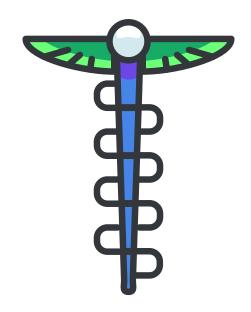
Of respondents are rarely or never bothered by excessive noise in their community.





78.1%

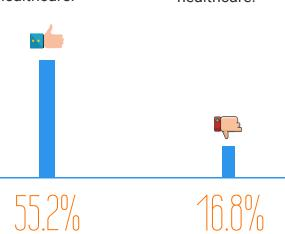
Of respondents rated the quality of the healthcare system in their neighborhood as good, very good, or excellent.



Healthcare Affordability

Residents who can always or mostly afford healthcare.

Residents who can never or rarely afford healthcare.



Handicap Access

21.8

VS.

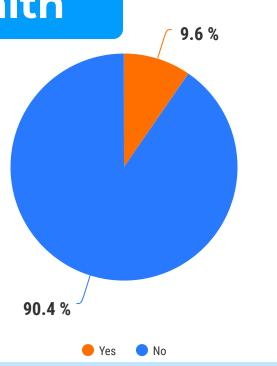
29.2%

21.8% of respondents stated that residents with disabilities sometimes had access to services, while 29.2% thought residents with disabilities had access most of the time.





Are you now taking medication or receiving treatment from a medical professional for any mental or emotional conditions?



Breastfeeding

94.1%

Of respondents agree or strongly agree that mothers have the right to breastfeed in public.





Cluster 5: Brownsville/Coral Gables/Coconut Grove

Personal Outloook

73.2%

Of respondents agree or strongly agree that they have a positive view of the future.



Housing

24.1%

Of respondents are not worried about affording their housing costs



27.2%Are moderately worried about housing costs



Discrimination

1.0%

Only 1% of respondents had been discriminated against 4+ times in the last 5 years while getting service in a store or restaurant.





Neighborhood Quality

44.2%

Of respondents rate their neighborhood as a good, very good or excellent place to grow old.



44.1%

Of respondents rate their neighborhood as good, very good or excellent as a safe community.



28.3%


Of respondents are rarely or never bothered by noise in their neighborhood.



Food

44.3%

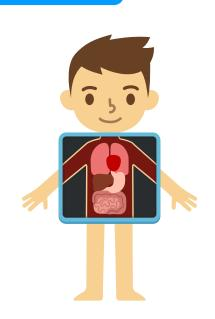
Of respondents have access to healthy and affordable food most of the time or always.





46.6%

Of respondents rated the quality of the healthcare system in their neighborhood as good, very good, or excellent.



Healthcare Affordability

Residents who can always or mostly afford healthcare.

Residents who can never or rarely afford healthcare.



20.5%

36.4%

Handicap Access

28.1%

VS.

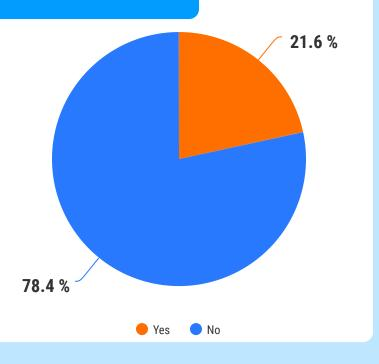
17.2%

28.1% of respondents stated that residents with disabilities sometimes had access to services, while 17.2% thought residents with disabilities had access most of the time.





Are you now taking medication or receiving treatment from a medical professional for any mental or emotional conditions?



Breastfeeding

80.7%

Of respondents agree or strongly agree that breastmilk is the best food for babies.





Cluster 6: Coral Gables/Coconut Grove/Key Biscayne

Leisure Time

68.2%

Of respondents met socially with friends, relatives, or work colleagues 1-3 times a month or more.



34.7%

Of respondents get involved in work for voluntary or charitable organizations 1-3 times a month or more.



Housing

32.8%

Of respondents are not worried about affording their housing costs




16.9%
Are moderately worried about housing costs



Depression

42.2%

Of respondents felt down, depressed, lonely, or hopeless zero times in the last week.





Neighborhood Quality

53.0%

Of respondents rate their neighborhood as a good, very good or excellent place to grow old.



57.3%

Of respondents rate their neighborhood as good, very good or excellent as a place to raise children.



38.8%

Of respondents rarely or never have a variety of transportation options.



Alzheimer's Disease

31.5%

Of respondents stated that the problem of Dementia/Alzheimer's Disease was "Not Applicable" to their community.







65.9%

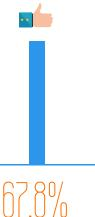
Of respondents rated the quality of the healthcare system in their neighborhood as good, very good, or excellent.



Healthcare Affordability

Residents who can always or mostly afford healthcare.

Residents who can never or rarely afford healthcare.



17.10

Handicap Access



VS.

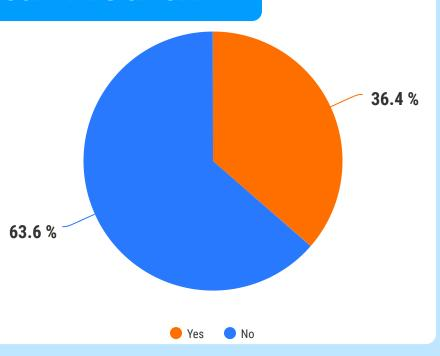


25.0% of respondents stated that residents with disabilities sometimes had access to services, while 27.2% thought residents with disabilities had access most of the time.





Are you now taking medication or receiving treatment from a medical professional for any mental or emotional conditions?



Breastfeeding

97.5%

Of respondents agree or strongly agree that employers should provide a private room for breastfeeding mothers to pump their milk at work.





Cluster 7: Doral/Miami Springs/Sunset

Discrimination

The following percentages of respondents have never experienced discrimination, been prevented from doing something, or been hassled to feel inferior in due to their race, ethnicity, or color in the following settings:

School

86.3%



Job search

80.9%



At work

80.9%



Housing

20.0%

Of respondents are not worried about affording their housing costs



24.5%Are moderately worried about housing costs



Job Security

23.6%

Of respondents are very worried they may lose their job in the next 6 months.





Domestic Abuse

40.0%

Of respondents stated that domestic abuse is not a problem.



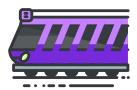
Transportation

48.0%





Of respondents stated that they had a variety of transportation options always or most of the time.












48.3%

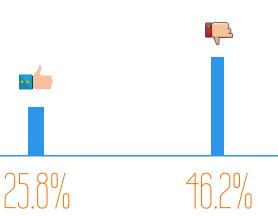
Of respondents rated the quality of the healthcare system in their neighborhood as good, very good, or excellent.



Healthcare Affordability

Residents who can always or mostly afford healthcare.

Residents who can never or rarely afford healthcare.



Handicap Access



VS.

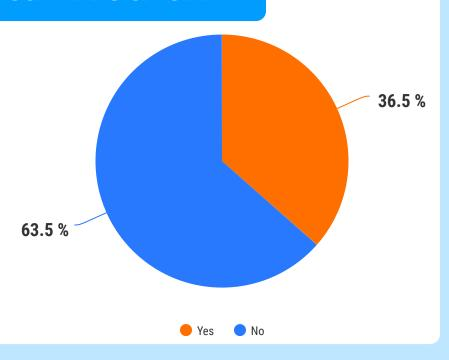


40.0% of respondents stated that residents with disabilities sometimes had access to services, while 23.6% thought residents with disabilities had access most of the time.





Are you now taking medication or receiving treatment from a medical professional for any mental or emotional conditions?



Breastfeeding

80.3%

Of respondents agree or strongly agree that they are comfortable when mothers breastfeed their babies near them in a public place.





Cluster 8: Miami Shores/Morningside

Socializing

41.9%

Of respondents meet socially with friends, relatives, or work colleagues 1-2 times a week.



Housing

22.7%

Of respondents are not worried about affording their housing costs



15.3%
Are moderately worried about housing costs



Community Involvement

74.4%

Of respondents say they agree or strongly agree that they have a sense of responsibility to help improve the health of the community.





Safe Neighborhoods

38.6%

Of respondents rate their neighborhood as a good, very good, or excellent place to raise children.



Older Adult Living

41.1%

Of respondents rate their neighborhood as a good, very good, or excellent place to grow old.



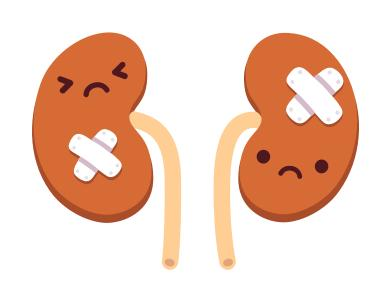






49.5%


Of respondents rated the quality of the healthcare system in their neighborhood as fair, highest among all the clusters.



Healthcare Affordability

Residents who can always or mostly afford healthcare.

Residents who can never or rarely afford healthcare.



26.4%

36.8%

Handicap Access



VS.

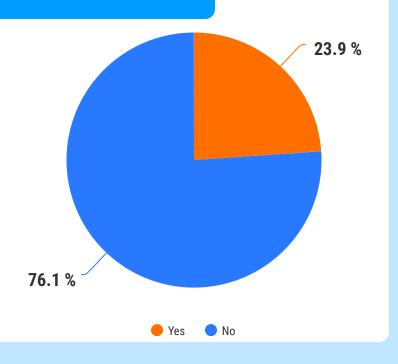


36.7% of respondents stated that residents with disabilities sometimes had access to services, while 30.4% thought residents with disabilities had access most of the time.





Are you now taking medication or receiving treatment from a medical professional for any mental or emotional conditions?



Breastfeeding

89.7%

Of respondents agree or strongly agree that breastfeeding benefits the health of mothers and babies





Cluster 9: Hialeah/Miami Lakes

Schools

21.9%

Of respondents responded 'Not Applicable' when asked if they had access to good schools, highest among all clusters.



Housing

33.2%

Of respondents are not worried about affording their housing costs



Are moderately worried about housing costs



Resilience

8.0%

Of respondents strongly disagree that if things go wrong in their life, it takes a long time for them to get back to normal.





Drug Abuse




39.8%

Of respondents stated that prescription drug abuse was not a problem in their community.

Suicide

51.0%

Of respondents do not think suicide is an issue in their neighborhood.





72.7%

Of respondents rated the quality of the healthcare system in their neighborhood as good, very good, or excellent.





Healthcare Affordability

Residents who can always or mostly afford healthcare.

Residents who can never or rarely afford healthcare.



38.0% 29.

Handicap Access

32.2%

VS.

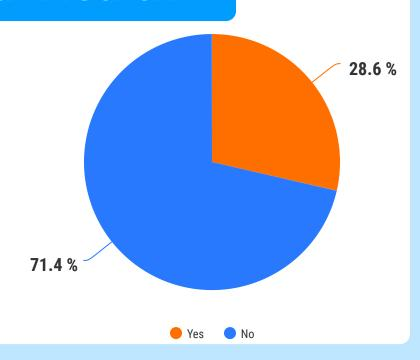
16.9%

32.2% of respondents stated that residents with disabilities sometimes had access to services, while 16.9% thought residents with disabilities had access most of the time.





Are you now taking medication or receiving treatment from a medical professional for any mental or emotional conditions?



Breastfeeding

91.8%

Of respondents agree or strongly agree that breastmilk is the best food for babies.





Cluster 10: Opa-Locka/Miami Gardens/Westview

Public Spaces

24.3%

Of respondents spend time everyday or almost everyday in common spaces such as parks and libraries.





Housing

31.0%

Of respondents are not worried about affording their housing costs



12.4%
Are moderately worried about housing costs



Stress

38.2%

Of respondents never feel stressed.

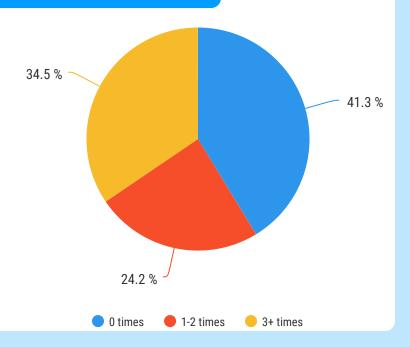




Personal Energy

34.5%

Of respondents had 0 days in the last week that they felt tired or had little energy.



Violence



42.2%

Of respondents stated that violence is a large problem in their neighborhood.



52.3%

Of respondents rated the quality of the healthcare system in their neighborhood as good, very good, or excellent.



Healthcare Affordability

Residents who can always or mostly afford healthcare.

Residents who can never or rarely afford healthcare.



28.9%

40 1%

Handicap Access



VS.

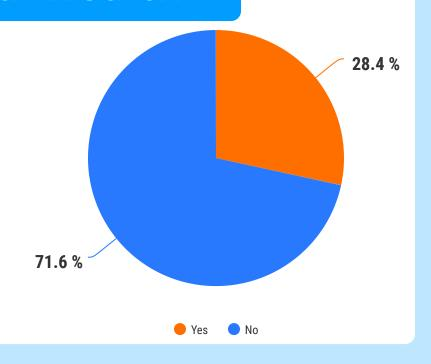


34.9% of respondents stated that residents with disabilities sometimes had access to services, while 16.2% thought residents with disabilities had access most of the time.





Are you now taking medication or receiving treatment from a medical professional for any mental or emotional conditions?



Breastfeeding

87.8%

Of respondents agree or strongly agree that employers should provide a private room for breastfeeding mothers to pump their milk at work.





Cluster 11: North Miami/North Miami Beach

Neighborhood Livability

43.2%

Of respondents stated that their neighborhood is a good, very good, or excellent place to grow old.





44.3%

Of respondents stated that they would rate their neighborhood as a good, very good, or excellent in terms of safety.



Housing

16.6%

Of respondents are not worried about affording their housing costs



Are moderately worried about housing costs



Discrimination

6.2%

Of respondents stated that they have experienced discrimination 4+ times in the last 5 years while receiving medical care.





Underage Drinking/Drug Use

33.4%

Of respondents felt underage drinking/drug use is a large problem in their neighborhood.







Dementia



34.4%

Of respondents stated that Dementia/Alzheimer's disease is a large problem in their neighborhood.



48.9%

Of respondents rated the quality of the healthcare system in their neighborhood as good, very good, or excellent.







Healthcare Affordability

Residents who can always or mostly afford healthcare.

Residents who can never or rarely afford healthcare.



41.1%

Handicap Access



VS.

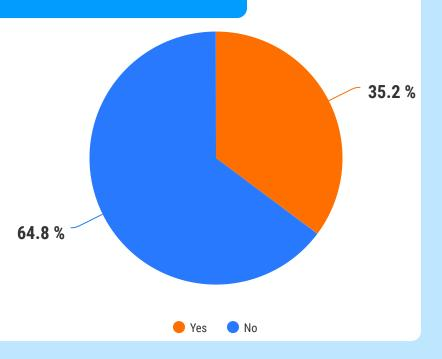


36.8% of respondents stated that residents with disabilities sometimes had access to services, while 19.1% thought residents with disabilities had access most of the time.





Are you now taking medication or receiving treatment from a medical professional for any mental or emotional conditions?



Breastfeeding

77.4%

Of respondents agree or strongly agree that breastfeeding benefits the health of mothers and babies.





Cluster 12: Aventura/Miami Beach

Depression

56.8%

Of respondents stated that they felt down, depressed, lonely, or hopeless zero times in the last week.



13.9%

Of respondents stated that they felt down, depressed, lonely, or hopeless 3+ times in the last week.



Housing

38.0%

Of respondents are not worried about affording their housing costs



26.3%Are moderately wo

Are moderately worried about housing costs



9.1%
Are very worried

Credit Cards

41.4%

Of respondents stated that they are not worried at all about making minimum payments on their credit cards.





Schools

51.4%

Of respondents felt residents had access to good schools always or most of the time.



Dementia



36.7%

Of respondents stated that Dementia/Alzheimer's disease is a large problem in their neighborhood



61.0%

Of respondents rated the quality of the healthcare system in their neighborhood as good, very good, or excellent.

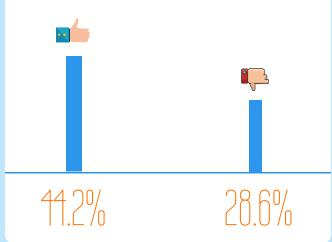




Healthcare Affordability

Residents who can always or mostly afford healthcare.

Residents who can never or rarely afford healthcare.



Handicap Access

40.3%

VS.

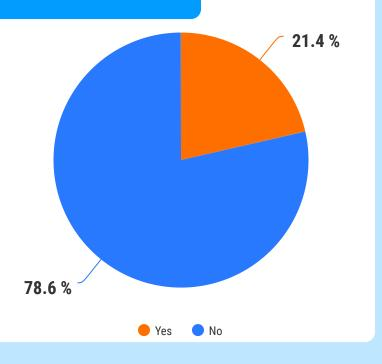
32.9%

40.3% of respondents stated that residents with disabilities sometimes had access to services, while 32.9% thought residents with disabilities had access most of the time.





Are you now taking medication or receiving treatment from a medical professional for any mental or emotional conditions?



Breastfeeding

88.9%

Of respondents agree or strongly agree that breastmilk is healthier for babies than formula feeding.





Cluster 13: Downtown/East Little
Havana/Liberty City/Little Haiti/Overtown

Discrimination

51.6%

Of respondents have never experienced discrimination in a store or restaurant during the last 5 years.



41.2%

Of respondents have never experienced discrimination on the street or in a public setting during the last 5 years.



56.6%

Of respondents have never experienced discrimination from the police or in the courts during the last 5 years.



Housing

29.0%

Of respondents are not worried about affording their housing costs



27.9%

Are moderately worried about housing costs



Personal Support

32.9%

Of respondents stated that they disagree that they have people with whom they can share problems or get help when needed.





Safety

32.4%

Of respondents rate the safety quality of their neighborhood as poor.







Drug Abuse





44.6%



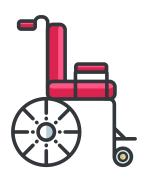


Of respondents think that illegal drug abuse is a large problem in their neighborhood.



39.9%

Of respondents rated the quality of the healthcare system in their neighborhood as good, very good, or excellent.







Healthcare Affordability

Residents who can always or mostly afford healthcare.

Residents who can never or rarely afford healthcare.



18.7%

48.0%

Handicap Access



VS.

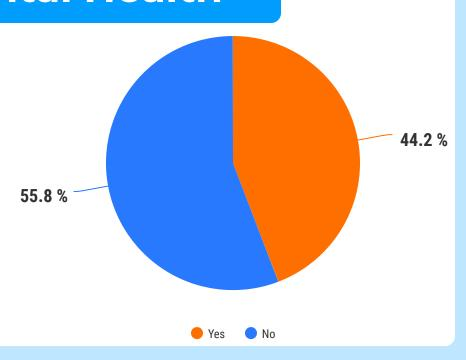


33.5% of respondents stated that residents with disabilities sometimes had access to services, while 17.1% thought residents with disabilities had access most of the time.





Are you now taking medication or receiving treatment from a medical professional for any mental or emotional conditions?



Breastfeeding

67.5%

Of respondents agree or strongly agree that they are comfortable when mothers feed their babies near them in a public place.

